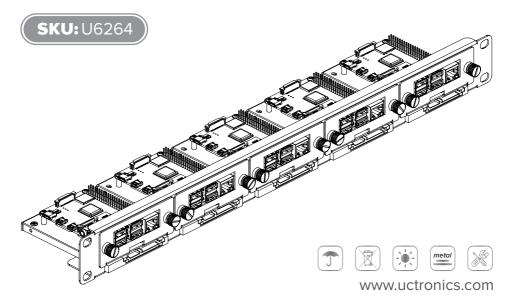
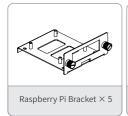
ASSEMBLY GUIDE



Package Contents





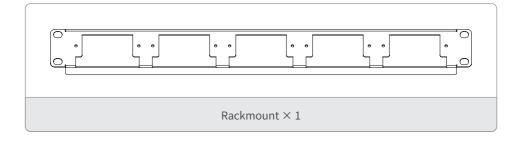




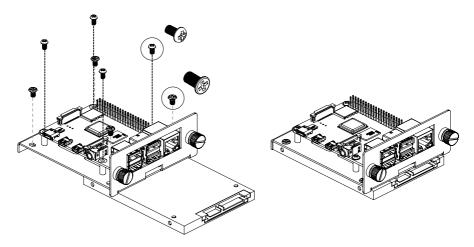
M3*5 flat head screws for SSD × 20



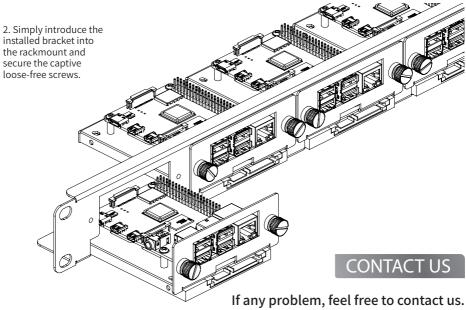
M6 Rack screws × 4



Installation



1. Fix the SSD from the back of the bracket with M3*5 flat head screws first, then secure the Raspberry Pi with M2.5*5 round head screws.



Website: www.uctronics.com Email: support@uctronics.com